

Swiss Biotech

Steering Committee Swiss Biotech Report 2018



Michael Altorfer



Christian Fehr



Florian Fisch



Jan Lucht











Liv Minder



Christian Moser



Marco Peter



Jürg Zürcher



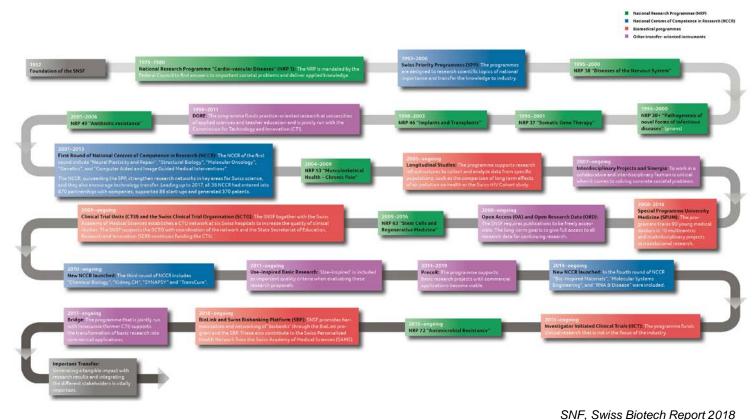








65 Years of the Swiss National Science Foundation: Transferring research results into practice



ON , OWISS BIOLEON REPORT 2010

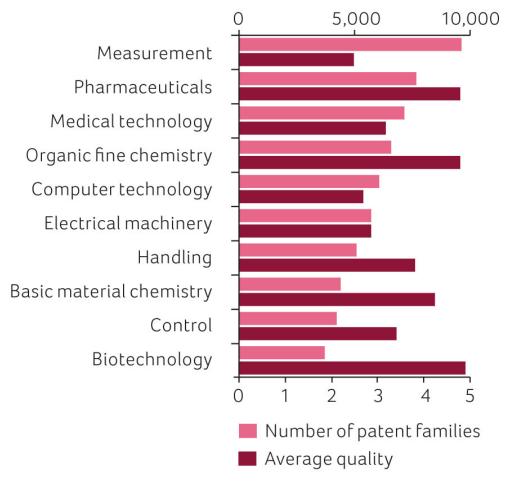


Share of Swiss biotech patents within the global patent portfolio

IPI, Swiss Biotech Report 2018



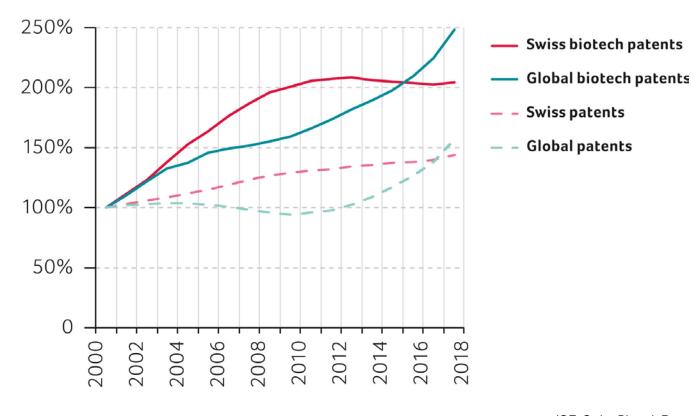
Swiss patents: Number versus quality of the top ten technology fields



IPI, Swiss Biotech Report 2018



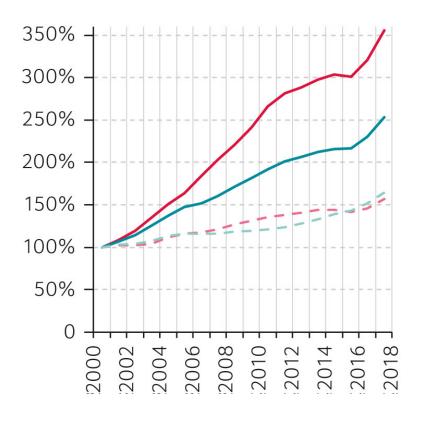
Growth by portfolio size



IGE, Swiss Biotech Report 2018



Growth by portfolio value

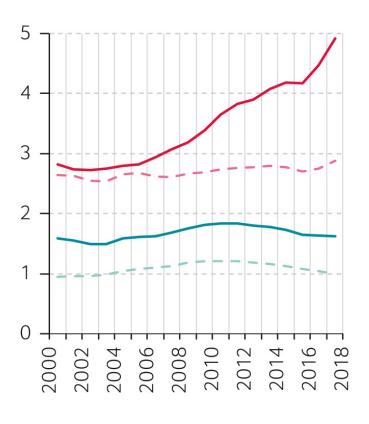


- Swiss biotech patents
- Global biotech patents
- Swiss patents
- Global patents

IGE, Swiss Biotech Report 2018



Growth by average portfolio quality

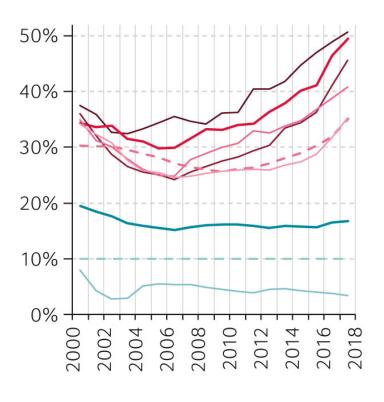


- Swiss biotech patents
- Global biotech patents
- Swiss patents
- Global patents

IGE, Swiss Biotech Report 2018



Share of world-class patents within portfolio



- Denmark biotech patents
- Swiss biotech patents
- United Kingdom biotech patents
- Netherlands biotech patents
- Swiss patents
- USA biotech patents
- Global biotech patents
- - Global patents
- China biotech patents

IGE, Swiss Biotech Report 2018



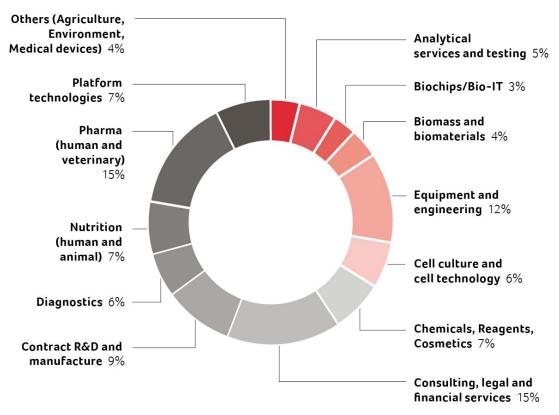
Investments in biopharmaceutical cell cultivation plants in Switzerland



SBA, Swiss Biotech Report 2018



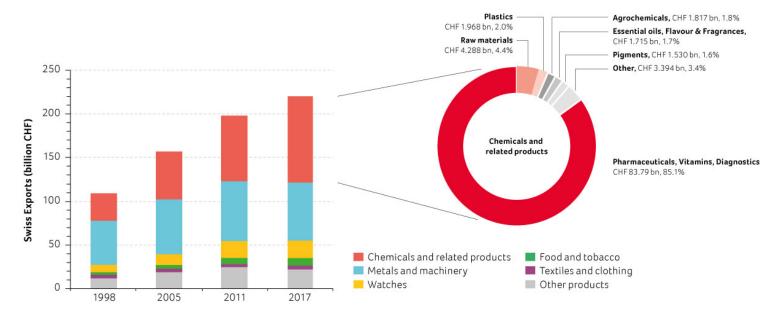
Fields of activities of Biotech companies listed in the Swiss Biotech Directory 2017 (Swiss Biotech Association)



Swiss Biotech Report 2018



Swiss export statistics per industry sector

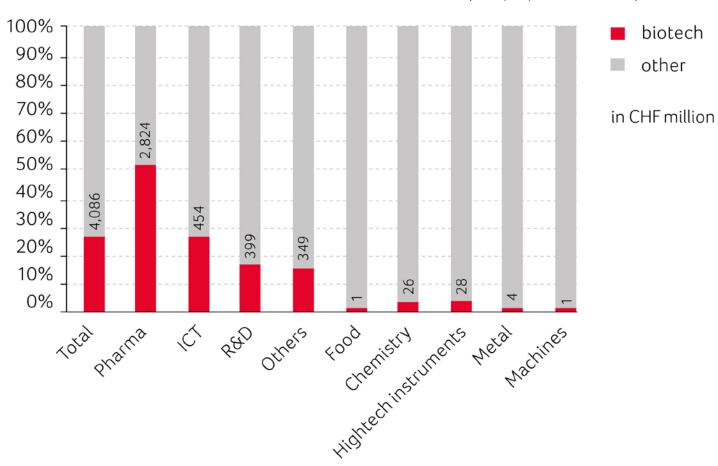


scienceindustries, Swiss Biotech Report 2018



Biotech R&D Investments within industry segments

Source: FSO – Research and Development (R&D) in the Business enterprise sector 2015



SBA, Swiss Biotech Report 2018



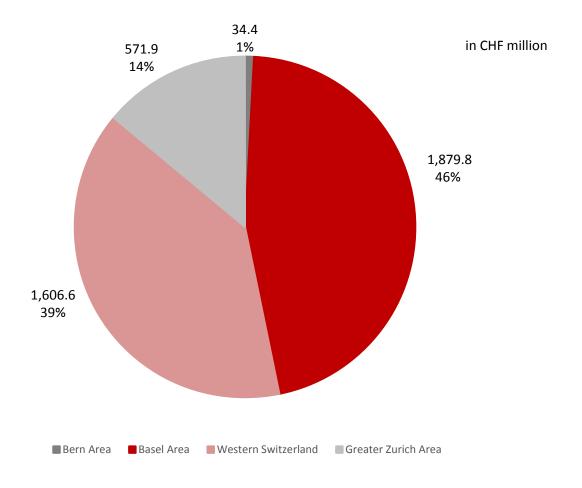
Capital investment in Swiss biotech



EY, Swiss Biotech Report 2018



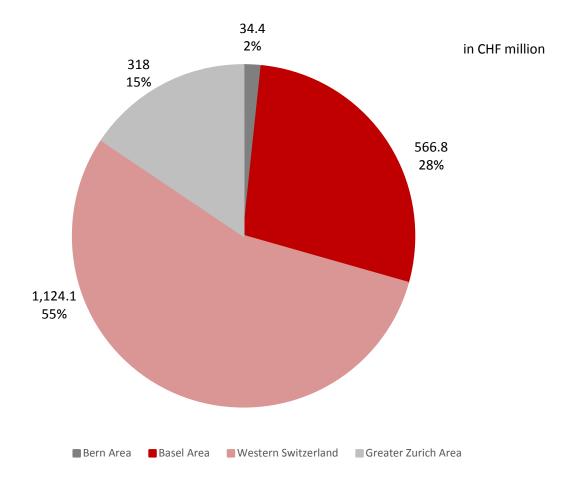
Distribution of capital investments in the different Swiss regions (2014 – 2017)



EY, Swiss Biotech Report 2018



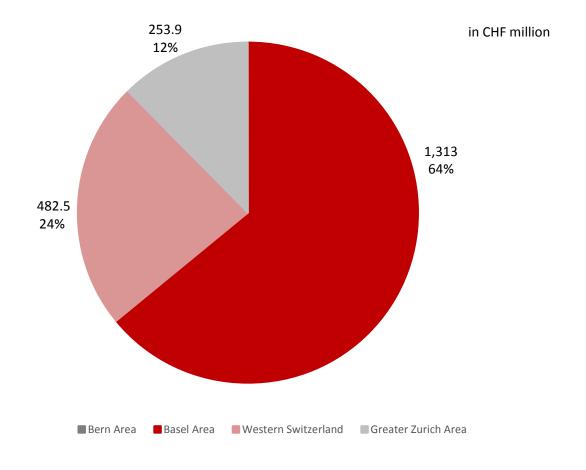
Distribution of private capital investments in the different Swiss regions (2014-2017)



EY, Swiss Biotech Report 2018



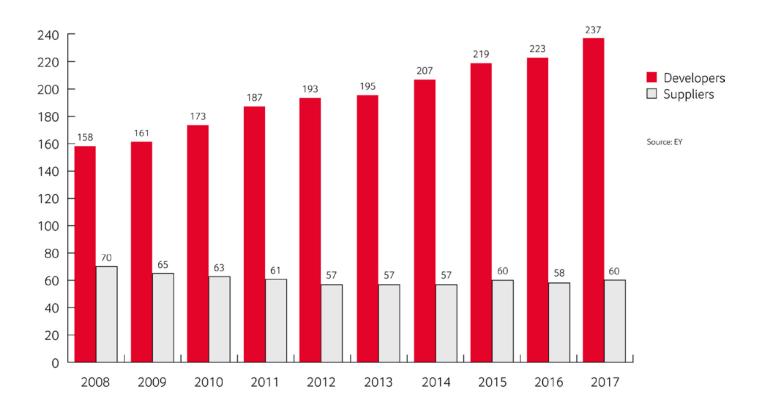
Distribution of public capital investments in the different Swiss regions (2014 - 2017)



EY, Swiss Biotech Report 2018



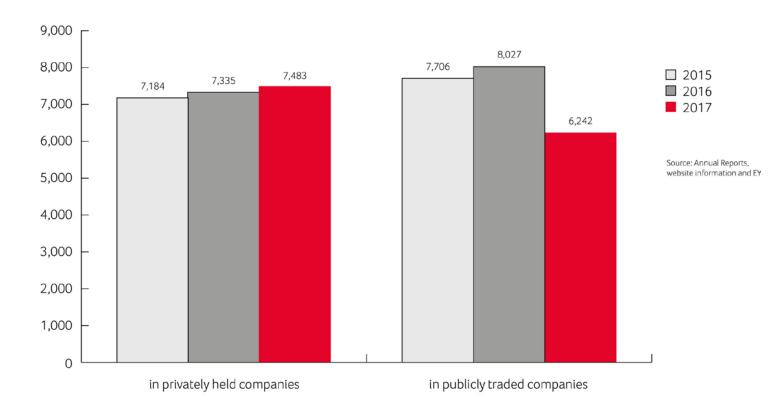
Biotech companies in Switzerland



EY, Swiss Biotech Report 2018



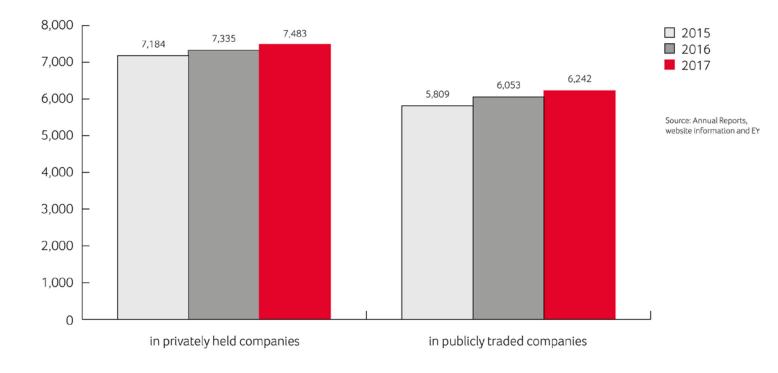
Number of employees in Swiss biotech (2015 and 2016 with Actelion)



EY, Swiss Biotech Report 2018



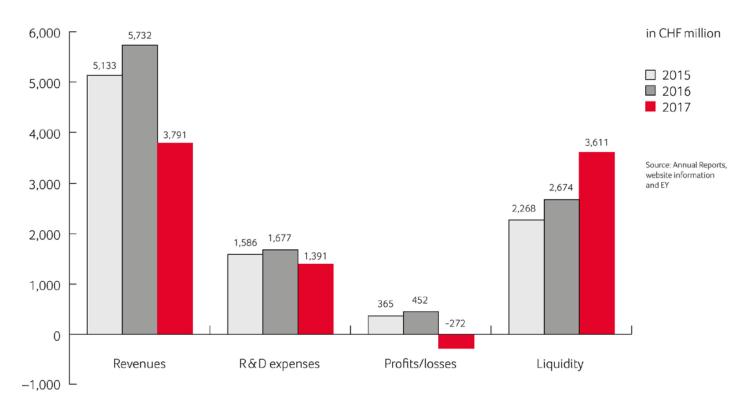
Number of employees in Swiss biotech



EY, Swiss Biotech Report 2018



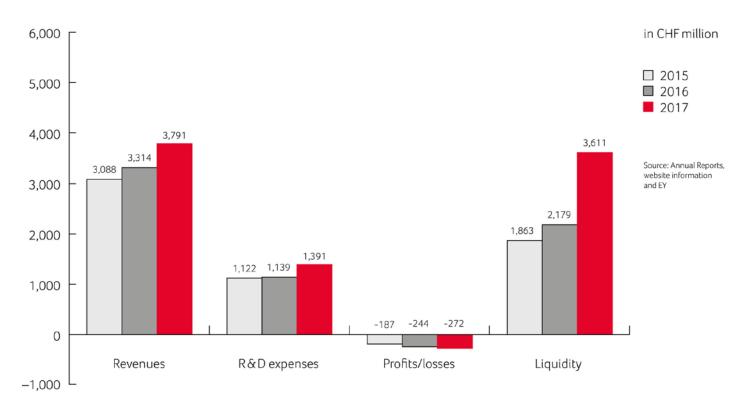
Financial data of Swiss biotech companies (2015 and 2016 with Actelion)



EY, Swiss Biotech Report 2018



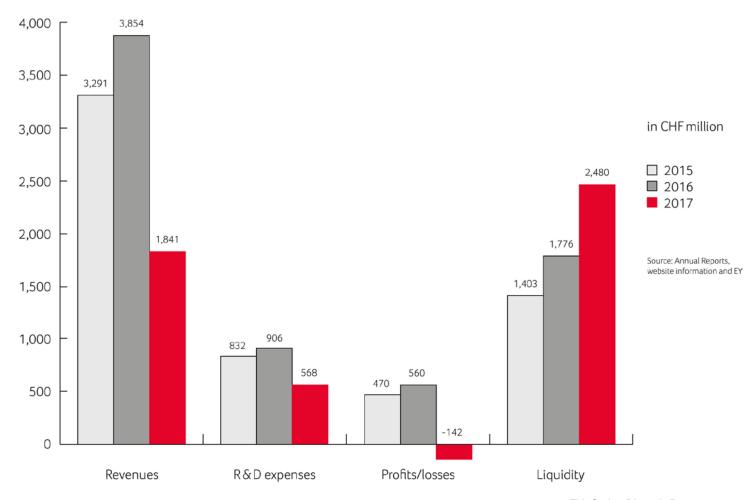
Financial data of Swiss biotech companies



EY, Swiss Biotech Report 2018



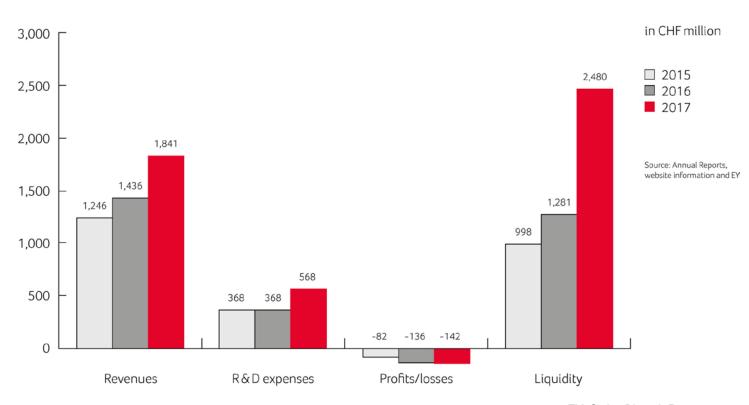
Financial data of publicly traded Swiss biotech companies (2015 and 2016 with Actelion)



EY, Swiss Biotech Report 2018



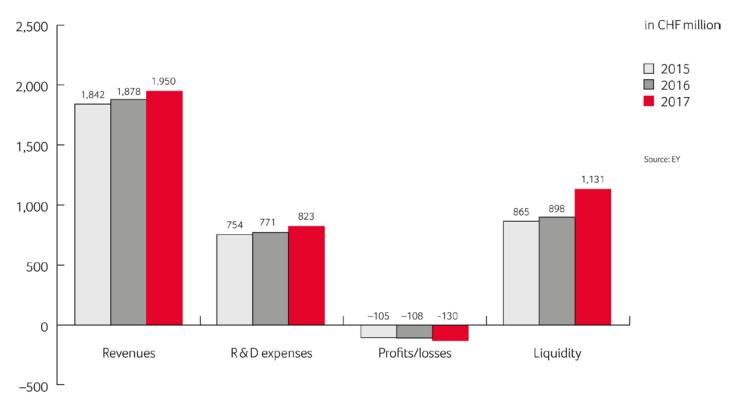
Financial data of publicly traded Swiss biotech companies



EY, Swiss Biotech Report 2018



Financial data of privately held Swiss biotech companies



EY, Swiss Biotech Report 2018